
# cynergy<sup>3</sup><sub>components</sub>™

# FRD13000 fully screened 9kV, 6A







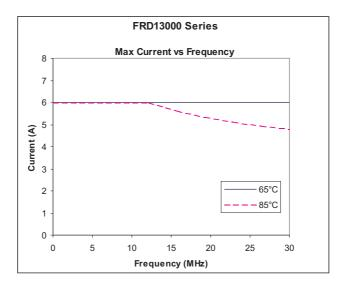
A complete RF screen around the coil assembly, for a low loss transmission path, results in better carry current at elevated temperatures for this open frame series. An anti-corona sleeve is fitted around the reed switch for improved RF voltage isolation. This type is widely used in HF Antenna Tuning Unit (ATU) applications.

Available as Form A (SPNO) or Form B (SPNC) contact configurations.

- New Fully Screened Coil for Low RF Loss
- Up to 9kVDC and 6A at 300MHz
- Ideal for HF Antenna Tuning Applications
- Customising Facility

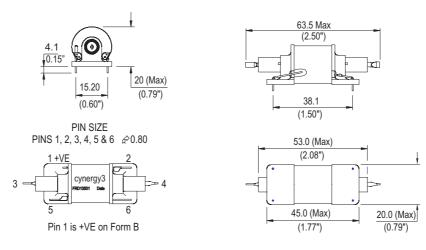
CONTACT	UNITS	CONDITIONS	FRD13506	FRD13503	FRD13504
Action (form A, B or Latching)			А	А	В
Switching Voltage	V	DC max	20	20	20
Switching Current	А	DC max	1	1	1
Carry Current	А	RMS at 30MHz max	6	6	6
Isolation	kV	DC max	9	9	9
Isolation	kV	RF peak (F=2MHz)	8	8	8
Capacitance	pF	coil/screen gnd	0.5	0.5	0.5
Lifetime	operations	dry switching	10 <sup>9</sup>	10 <sup>9</sup>	109
Contact Resistance	mOhms	maximum (typical)	50 (15)	50 (15)	50 (15)
Insulation Resistance	Ohms	minimum (typical)	10 <sup>10</sup> (10 <sup>13</sup> )	10 <sup>10</sup> (10 <sup>13</sup> )	10 <sup>10</sup> (10 <sup>13</sup> )
ESR at 4.5A, 30MHz	mOhms	typical	30	30	30
COIL at 20°C					
Nominal Working Voltage	VDC		12	24	24
Must Operate	VDC	max	9	15	16
Must Release	VDC	min	2	3	3
Nominal Resistance	Ohms	+/10%	98	900	900
RF Screening			Full	Full	Full
RF Screening Connection		pin position	2 & 5	2 & 5	2 & 5
Coil Connections		pin position	1(+) & 6	1 & 6	1(+) & 6
RELAY					
Operate time (incl. bounce)	mS		2	2	1
Release time	mS		1	1	2
Isolation contact to all other terminals	kV	DC max	9	9	9
Isolation coil to screen	kV	DC max	0.5	0.5	0.5
Capacitance contact to all other terms	pF	contacts open	1.5	1.5	1.5
ENVIRONMENTAL					
Storage temperature range	°C			55 to +125	
Operating temperature range	°C	Limited current*		-40 to +85	
Shock	g	11ms 1/2 sine pk		100	
Bump	g	6ms 1/2 sine pk		40	
Vibration	g	10- 500Hz		10	
Weight	gm		20	20	23





## Mechanical Dimensions

All dimensions are in millimeters (inches)



# **IS09001 Certified**

### USA

Sales & Tech Support(866) 258-5057 Email: sales@cynergy3.com Cynergy3 Components 2320 Paseo de las Americas, Suite 104 San Diego, CA 92154 EUROPE - UK Telephone +44 (0) 1202 897969 Fax +44 (0) 1202 891918 Email:sales@cynergy3.com Cynergy3 Components Ltd. 7 Cobham Road Ferndown Industrial Estate Wimborne, Dorset BH21 7PE

### ASIA - Thailand

Telephone +66 (0)2 665 2517 Fax +66 (0)2 665 2588 Cynergy 3 Components, Asia 18/8 Fico Place 12th Floor Soi Sukhumvit 21 (Asoke) Klongtoey Nua, Wattana Bangkok, Thailand 10110