PTS 420 Series (Position Transmitter)



The PTS 420 linear position transmitter consists of a one-piece linear position sensor and transmitter electronics. Configured for use in twowire, current loops, the PTS 420 is compatible with most process controllers. Units are available in measurement ranges from 0.25" to 10". Rugged packaging and a large barrier type terminal strip facilitates installation and screwdriver adjustments provide for ease of calibration. Designed with a rain-tight, splash-proof housing, the PTS 420 is suitable for position measurements requiring stem-type valves such as the ones frequently used in process control, power generation, and other related applications. The PTS 420 can also be used for valve position indication, roll gap control in rolling mills, and applications where long cables are required.

FEATURES

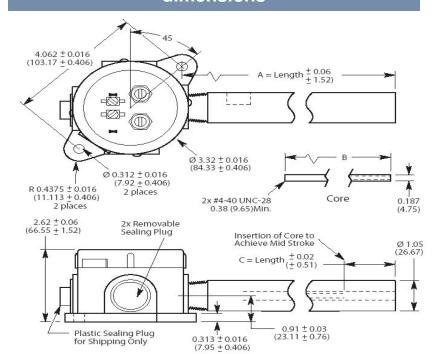
- 4-20 mA Two-Wire Operation
- Measurement Ranges from 0.25" to 10.0"
- Low Cost
- Zero and Span Adjustments
- Self-Contained Electronics
- Rugged Splashproof Housing
- Compatible with Process Controllers
- Ideal for Noisy Environments
- Calibration Certificate Supplied with All Models

APPLICATIONS

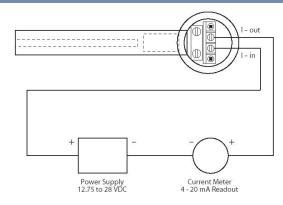
- Process Control
- Air-Handling Systems
- Power Generation
- Filtration/Water Treatment
- Steel, Aluminum, Paper, Rubber, and Plastic Rolling Mills



dimensions



wiring



PTS 420 Series (Position Transmitter)



Valve Position Sensing

A PTS 420 is a two-wire current-loop position transmitter especially suited to valve position indication and other position indication in process industries.

Roll Gap Measurement

A typical application of the PTS 420 position transmitter is the measurement of the roll gap in rolling mills for steel, aluminum, and other primary metals. The same transmitter is adaptable to measuring the position of calendering rolls in paper mills, rubber plants, and plastic sheet and film manufacturing facilities.

Sluice Gate Control

The PTS 420 position transmitter can be used to measure the open height of sluice gates in sewage and waste water treatment plants. Other applications include power plant water supplies, potable water filtration plants, flood control dams, and industrial processes.

Specifications

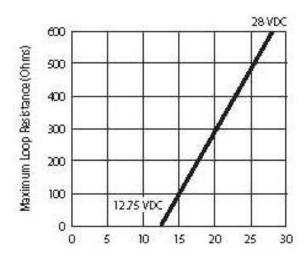
| Linear Range (in) | 0.25, 0.50, 1.0, 2.0, 5.0, 10.0 |
|--|--|
| Nonlinearity | <1.25% for 10" and 0.75% for others |
| Output | 4-20 mA, two-wire loop |
| Loop Supply | 10.5 to 28.0 VDC |
| Max Loop Resistance | 600 @ 28 VDC |
| Output Noise and Ripple | 25 μA Pk-Pk (max) |
| Operating Temperature Range | -13F to 185F (-25C to 85C) |
| Temperature Coefficient of Sensitivity | 0.08%/C (max) |
| Stability | 0.10% after 30 minute warm up |
| Frequency Response | 50 Hz min (-3dB) |
| Controls | 10-turn potentiometers for zero and span |
| Termination | Terminal strip with two 8-32 screws |

Mechanical Specifications

| PTS Series | Weight & Dimensions | | | | | | | | | |
|---------------------|---------------------|------|--------------------|----|----------|-------|----------|-------|------|-------|
| Model Number | We | ight | Core Weight | | A (Body) | | B (Core) | | С | |
| | lb | gm | lb | Gm | In | Mm | In | mm | In | mm |
| PTS 420-250 | 1.62 | 735 | 0.11 | 3 | 3.53 | 89.7 | 1.10 | 27.9 | 0.44 | 11.2 |
| PTS 420-500 | 1.78 | 808 | 0.14 | 4 | 4.66 | 118.4 | 1.80 | 45.7 | 0.65 | 16.5 |
| PTS 420-1000 | 2.00 | 908 | 0.25 | 7 | 6.07 | 154.2 | 3.00 | 76.2 | 0.75 | 19.1 |
| PTS 420-2000 | 2.32 | 1053 | 0.35 | 10 | 8.34 | 211.8 | 3.80 | 96.5 | 1.48 | 37.6 |
| PTS 420-5000 | 2.50 | 1135 | 0.46 | 13 | 11.46 | 291.1 | 3.80 | 96.5 | 3.05 | 77.5 |
| PTS 420-10000 | 2.84 | 1290 | 0.49 | 14 | 20.77 | 527.6 | 6.20 | 157.5 | 5.48 | 164.6 |



maximum loop resistance



The information in this sheet has been carefully reviewed and is believed to be accurate; however, no responsibility is assumed for inaccuracies. Furthermore, this information does not convey to the purchaser of such devices any license under the patent rights to the manufacturer. Measurement Specialties, Inc. reserves the right to make changes without further notice to any product herein. Measurement Specialties, Inc. makes no warranty, representation or guarantee regarding the suitability of its product for any particular purpose, nor does Measurement Specialties, Inc. assume any liability arising out of the application or use of any product or circuit and specifically disclaims any and all liability, including without limitation consequential or incidental damages. Typical parameters can and do vary in different applications. All operating parameters must be validated for each customer application by customer's technical experts. Measurement Specialties, Inc. does not convey any license under its patent rights nor the rights of others.

| ordering info | model number | | | options | | |
|--|--|---|---|---------------|---------------------------------------|--|
| Specify the PTS model with the appropriate range. | PTS 420 Model PTS 420-250 | Linear Range inches mm 0 to 0.250 0 to 6.35 | | Number 006 | Description Metric Thread Core | |
| Ordering Example: Model Number PTS 420-250 is a PTS 420 Series LVDT transmitter with a 0 to 0.250 range. | PTS 420-500 PTS 420-1000 PTS 420-2000 PTS 420-5000 PTS 420-10000 | 0 to 0.500 0 to 1.0 0 to 2.0 0 to 5.0 0 to 10.0 | 0 to 12.7 0 to 25.4 0 to 50.8 0 to 127.0 0 to 254.0 | | | |