# TOCON\_ABC2



Broadband SiC based UV photodetector with integrated amplifier

# GENERAL FEATURES





#### Properties of the TOCON ABC2

- Broadband SiC based UV photodetector in TO5 housing with concentrator lens cap
- o... 5 V voltage output
- peak wavelength at 280 nm
- max. radiation (saturation limit) at peak is 180 nW/cm², minimum radiation (resolution limit) is 18 pW/cm²
- · Applications: low UV radiation, occupational safety

#### What is a TOCON?

A TOCON is a 5 Volt powered UV photodetector with integrated amplifier converting UV radiation into a o... 5V voltage output. The V<sub>out</sub> pin of the TOCON can be directly connected to a controller, a voltmeter or any other data analyzing device with voltage input. Highly modern electronic components and a hermetically sealed metal housing with UV glass window eliminates noise caused by parasitic resistance paths inside the package or EMI. A TOCON is a perfect solution for each industrial UV sensing application starting from flame detection at pW/cm² level up to UV curing lamp control at W/cm² level. This thirteen orders of magnitude range is covered by ten different TOCONs that differ by their sensitivity. The TOCONs are produced as UV broadband sensors or with filters for selective measurement.

### Silicon Carbide (SiC) detector chip inside

Sophisticated electronics make a TOCON a reliable component in harsh environments as well as for extremely low or extremely high UV radiation. But what makes the TOCON a quasi eternally living sensor is the sglux in-house produced SiC detector chip featured by a PTB-reported extreme radiation hardness.

#### **NOMENCLATURE**

TOCON_	ABC, A, B, C, blue or GaP	1 10
	Spectral response	Irradiance limits ( $V_{supply}=5V$ , $\lambda=\lambda_{peak}$ )
	ABC = broadband	<b>1</b> = 1,8 pW/cm <sup>2</sup> 18 nW/cm <sup>2</sup>
	$\lambda_{\text{max}} = 290 \text{ nm}  \lambda_{\text{S10\%}} = 227 \text{ nm} \dots 360 \text{ nm}$	2 = 18 pW/cm <sup>2</sup> 180 nW/cm <sup>2</sup>
	<b>A = UVA</b> $\lambda_{\text{max}} = 331 \text{nm}  \lambda_{\text{S10\%}} = 309 \text{nm} \dots 367 \text{nm}$	<b>3</b> = 180 pW/cm <sup>2</sup> 1,8 μW/cm <sup>2</sup>
	B = UVB	<b>4</b> = 1,8 nW/cm <sup>2</sup> 18 μW/cm <sup>2</sup>
	$\lambda_{\text{max}} = 280 \text{ nm}$ $\lambda_{\text{S10\%}} = 243 \text{ nm} \dots 303 \text{ nm}$	<b>5</b> = 18 nW/cm <sup>2</sup> 18ο μW/cm <sup>2</sup>
	C = UVC	<b>6</b> = 180 nW/cm <sup>2</sup> 1,8 mW/cm <sup>2</sup>
	$\lambda_{\text{max}} = 275 \text{ nm}  \lambda_{\text{S}_{10}\%} = 225 \text{ nm} \dots 287 \text{ nm}$	<b>7</b> = 1,8 μW/cm <sup>2</sup> 18 mW/cm <sup>2</sup>
	<b>Blue = blue light</b> $\lambda_{max} = 445 \text{ nm}  \lambda_{510\%} = 390 \text{ nm} \dots 515 \text{ nm}$	<b>8</b> = 18 μW/cm <sup>2</sup> 180 mW/cm <sup>2</sup>
	GaP = UV + VIS	<b>9</b> = 18ο μW/cm <sup>2</sup> 1,8 W/cm <sup>2</sup>
	$\lambda_{\text{max}} = 445 \text{ nm}$ $\lambda_{\text{S10\%}} = 190 \text{ nm} \dots 570 \text{ nm}$	<b>10</b> = 1,8 mW/cm <sup>2</sup> 18 W/cm <sup>2</sup>
	E = UV-Index spectral response according to CIEo87	<b>2</b> = 0 UVI 30 UVI



# TOCON\_ABC2



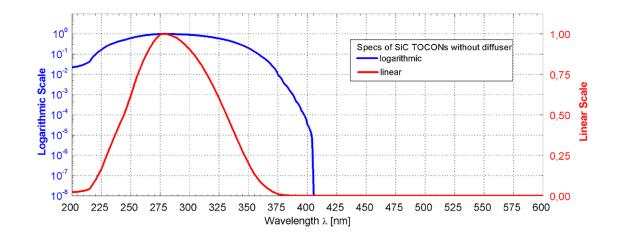
Broadband SiC based UV photodetector with integrated amplifier

# **SPECIFICATIONS**

2/4

Parameter	Symbol	Value	Unit
Spectral Characteristics			
Typical Responsivity at Peak Wavelength	$S_{\text{max}}$	28	${\rm mV/nW/cm^2}$
Wavelength of max. Spectral Responsivity	$\lambda_{\text{max}}$	280	nm
Responsivity Range (S=0,1*S <sub>max</sub> )	_	221 358	nm
Visible Blindness $(S_{max}/S_{>405nm})$	VB	> 10 <sup>10</sup>	-
General Characteristics (T=25°C, V <sub>supply</sub> =+5 V)			
Supply Voltage	$V_{Supply}$	2,5 5	V
Saturation Voltage	$V_{Sat}$	V <sub>Supply</sub> - 5%	V
Dark Offset Voltage	$V_{\text{Offset}}$	50	μV
Temperature Coefficient at Peak	$T_c$	< -0,3	%/K
Current Consumption	1	150	μΑ
Bandwidth (-3 dB)	В	15	Hz
Risetime (10-90%)	$t_{rise}$	0,066	S
(OTHER RISETIMES ON REQUEST)			
Maximum Ratings			
Operating Temperature	$T_{opt}$	−25 <b></b> +85	°C
Storage Temperature	$T_{stor}$	-40 +100	°C
Soldering Temperature (3s)	$T_{sold}$	300	°C

# NORMALIZED SPECTRAL RESPONSIVITY





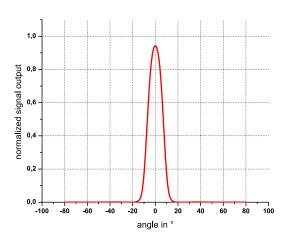
# TOCON\_ABC2



Broadband SiC based UV photodetector with integrated amplifier

## FIELD OF VIEW

3/4

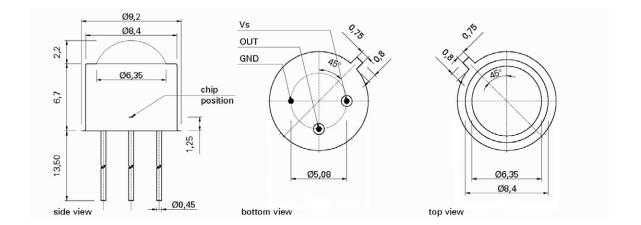


## Measurement Setup:

lamp aperture diameter: 10 mm distance lamp aperture to second aperture: 17 mm second aperture diameter: 10 mm distance second aperture to detector: 93 mm

pivot level = top surface of the detector window

# DRAWING



# TOCON ABC2



Broadband SiC based UV photodetector with integrated amplifier

### APPLICATION NOTE FOR TOCONS

The TOCONs need a supply voltage of  $V_{supply} = 2.5 ... 5V_{DC}$  and can be directly connected to a controller or voltmeter. Please note that the theoretic maximum signal output is always a little less (approx. 5%) than the supply voltage. To learn more about perfect use of the TOCONs please refer to the TOCON FAQ list published at www.sglux.com.

**CAUTION!** Wrong wiring leads to destruction of the device.

For easy setup of the device please ask for a TOCON starter kit.



### Miniature steel housing with M12x1 thread for the TOCON series

- Optional feature for all TOCON detectors
- Robust stainless steel M12x1 thread body, length 32 mm
- Integrated sensor connector (Binder 4-Pin plug) with 2m connector cable
- Easy to mount and to connect



### **Plastic probes**

- Optional feature for all TOCON detectors
- UV probes in small plastic housings with a TOCON inside
- Customized housings available
- Easy to mount and to connect
- Integrated sensor connector (Binder 4-Pin plug)
- Cable available

